
DCU96**7*-10R

The DCU96-series is a high power, uncooled, dual-chip, dual-fiber pump laser, housed in a 10-pin mBTF package. This module represents Coherent's next generation uncooled product, and leverages our market-leading expertise in uncooled 980nm pump lasers. The DCU96-series provides high optical power yet low power consumption for highly reliable pumping of multistage, SFF metro and multi-channel amplifiers. The module specifically addresses arrayed EDFA for ADD/DROP ROADM application as well as compact 40/100Gb/s per-channel amplification.



FEATURES

- One package supporting two chips and two independent output fibers
- Up to 500mW kink free power from each fiber over the full operating temperature range
- Operating temperature range from -5°C to +75°C (case)
- Combined optical power of up to 1.0W with variable power ratios
- Minimal thermal or optical cross talks
- Polarization maintaining (PM) fiber
- Fiber Bragg grating stabilization for wavelength locking over the entire operating conditions
- Hermetically sealed 10pin butterfly package
- Telcordia GR-468-CORE compliant
- RoHS compliant

APPLICATIONS

- Which require higher optical power with low power consumption and small form factor package
- Low noise EDFAs
- Single or multi stage applications
- Mid-stage Access (MSA) EDFA
- Dense wavelength division multiplexing (DWDM) EDFAs
- Arrayed EDFA for ADD/DROP ROADM applications



The DCU96* has been designed specifically for uncooled operation over a wide operating temperature range and high power levels previously only addressable with cooled pump lasers. Qualification of the enhanced G08EL chip ensures high reliability even at 500mW kink free power, at 75°C. The DCU96* series uses a MSA 10-pin mBTF package, enabling smaller form factor designs with ease of integration and thermal management. External Fiber Bragg Grating (FBG) stabilization provides excellent wavelength lock and power stability over the entire operating range.

Operating Parameter

| Laser Power Code - per Fiber | Minimum Kink-Free Power P _{kink} (mW) | Maximum Operating Power P _{oo} (mW) | Typical Operating Current I ₀₀ (mA) | Maximum Operating Current I (mA) |
|---------------------------------|---------------------------------------------------|-------------------------------------------------|---------------------------------------------------|-------------------------------------------------|
| А | 200 | 180 | 360 | 470 |
| В | 220 | 200 | 400 | 510 |
| С | 240 | 220 | 440 | 550 |
| D | 260 | 235 | 470 | 580 |
| E | 280 | 255 | 510 | 620 |
| F | 300 | 270 | 560 | 650 |
| G | 320 | 290 | 585 | 700 |
| Н | 340 | 310 | 615 | 725 |
| J | 360 | 325 | 645 | 755 |
| К | 380 | 345 | 680 | 800 |
| L | 400 | 365 | 720 | 850 |
| Μ | 420 | 380 | 745 | 880 |
| Ν | 440 | 400 | 780 | 920 |
| Р | 460 | 420 | 820 | 960 |
| R | 480 | 440 | 855 | 1000 |
| S | 500 | 455 | 890 | 1000 |

Notes

1. Conditions unless otherwise stated: Case temperature -5 to 75°C, Uncooled, Monitor diode bias -5V, CW operation

2. Operating power assumes a 10% ageing margin: Operating Power = Kink-Free Power/1.1

3. All parameters are per single chip unless specified otherwise

C HERENT

Product Specification

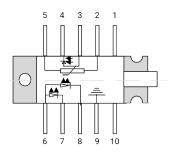
| Parameter | | Min. | Тур. | Max. | Units | Condition |
|--------------------------------------------------------------------------|-------------------|------------|------------|------------------------------|-------|----------------------------------------------------------------|
| Threshold current | I _{th} | | 55 | 100 | mA | At 75 °C case |
| Maximum combined current at 75 °C case temperature | | | | 2200 | mA | |
| Operating forward voltage | V _{op} | | 1.75 | 2.1 | V | 1100 mA, 75 °C |
| Centre Wavelength | | 973 975 | 974 976 | 975 977 | nm | -5 to 75 °C, >50 mW Air reference. FBG temperatures is @ |
| Spectral width | Δλ | | 0.2 | 1.0 | nm | RMS at -13 dB |
| Power in band ratio | | 90 75 | | | % | >100 mW 50-100 mW |
| Signal to noise ratio | SNR | 20 | | | dB | |
| Temperature dependence of peak wavelength | Δλ/ΔΤ | | 0.008 | 0.01 | nm/°C | FBG temperature dependency |
| Monitor detector responsivity | | 0.3 | 6 | 15 | μA/mW | |
| Monitor dark current | I _{dark} | | | 60 | nA | -5 V bias voltage |
| Fiber power stability >30 mW 20 – 30 mW 10 – 20 mW 5 – 10 mW | ΔPf_t | | | 0.10 0.10 0.25 0.20 | dB | Peak-to-peak Time = 60 sec DC to 50 kHz |
| Return loss | RL | 20 | | | dB | 1500 nm – 1600 nm |
| Thermistor BETA value | β | 3539 | 3575 | 3611 | | ±1% temperature variation |
| Thermistor resistance | R _{th} | 9.5 | 10.0 | 11.0 | kΩ | At submount temperature of 25 °C |
| Optical power cross talk | | | | 1.0 | mW | At any condition |
| Thermal cross talk | | | | <1.0 | °C | Ifmax=1050 mAper chip |
| Total electrical power con- sumption | | | 1.5 | 2.0 | W | Per laser diode; Tcase= 75 °C, 500 mW |

C HERENT

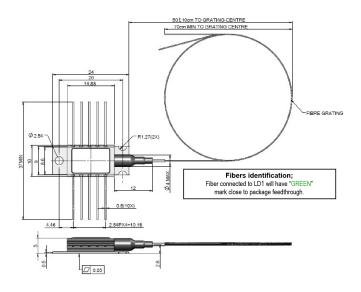
Absolute Maximum Ratings

| Parameter | | Min. | Тур. | Max. | Units | Condition |
|-------------------------------|-------------------|------|------|------|-------|----------------------------------------------------------|
| Operating case temperature | T _{op} | -5 | | 75 | °C | |
| Storage temperature | T _{stg} | -40 | | 85 | °C | |
| Storage relative humidity | RH _{stg} | 5 | | 95 | % | But not to exceed 0.024kg of water per 1.0 kg of dry air |
| Operating relative humidity | RH _{op} | 5 | | 85 | % | But not to exceed 0.024kg of water per 1.0 kg of dry air |
| Pigtail axial pull force | | | | 0.5 | kg | 1 minute |
| Pigtail side pull force | | | | 0.25 | kg | 90°, 3 directions, 5s |
| Fiber bend radius | | 13 | | | mm | |
| Lead soldering temperature | | | | 350 | °C | 10 sec |
| Laser diode forward current | lf_max | | | 1100 | mA | CW |
| Laser diode current transient | | | | 1200 | mA | Time = 1000 ns max. |
| Laser diode reverse current | I, | | | 10 | μA | |
| Laser diode reverse voltage | V _ρ | | | 2.0 | V | |
| Photodiode reverse voltage | | | | 20 | V | |
| Photodiode reverse current | | | | 5 | mA | |

Module Outlines Drawing and Pin Connections



| Pin | Description | Pin | Description |
|-----|---------------------|-----|-----------------|
| 1 | Not conected | 6 | LD1&2 Anode (+) |
| 2 | Thermistor | 7 | LD1 Cathode (-) |
| 3 | Monitor anode (-) | 8 | LD2 Cathode (-) |
| 4 | Monitor cathode (+) | 9 | Package Ground |
| 5 | Thermistor | 10 | Not connected |



C@HERENT

Fiber Specification

| Parameter | Min. | Тур. | Max. | Units | Condition |
|--------------------------------|--------|------|------|-------|--------------------------------------------|
| Fiber type | PM-980 | | | | |
| Cut-off wavelength | 830 | 900 | 970 | nm | |
| Mode field diameter | 5.6 | 6.6 | 7.6 | μm | @ 980 nm |
| Cladding diameter | 124 | 125 | 126 | μm | |
| Fibre coating diameter | 230 | 245 | 260 | μm | Acrylate material, mechanically strippable |
| Grating recoat diameter | 260 | 290 | 320 | μm | |
| Core/cladding concentricity | | | <0.5 | μm | |
| Coating-clad offset | | | ≤5 | μm | |
| Fibre proof test | 200 | | | kpsi | |
| Fibre Bragg Grating proof test | 150 | | | kpsi | |

Note: Fibre termination; bare fibre with rough cleave.

Ordering Information

| DCU | 96 | * | * | 7* | Р | -10 | R |
|--------------|-----------|---------|---------|--------------------------------------------|-------------------|--------------|--------------------|
| Product Type | Chip Type | LD1 KFP | LD2 KFP | Wavelength 74 for 974nm 76 for 976nm | Product Design | Package type | RoHS Compliance |

Example: DCU96AL74P-10R refers to "200mW KFP for LD1 and 400mW KFP for LD2, 974nm product

RoHs Compliance

Coherent is fully committed to environment protection and sustainable development and has set in place a comprehensive program for removing polluting and hazardous substances from all of its products. The relevant evidence of RoHS compliance is held as part of our controlled documentation for each of our compliant products. RoHS compliance parts are available to order, please refer to the ordering information section for further details.

User Safety

The laser light is invisible and maybe harmful to human eyes. ESD protection, it is important that devices are handled correctly during all stages of manufacture and use.



Important Notice

Performance figures, data and any illustrative material provided in this data sheet are typical and must be specifically confirmed in writing by Coherent before they become applicable to any particular order or contract. In accordance with the Coherent policy of continuous improvement specifications may change without notice. Further details are available from any Coherent sales representative.

This product is protected by patents and patent applications pending worldwide



© 2023 Coherent Corp. Legal notices : coherent.com/legal photonics.sales@coherent.com www.coherent.com